

WPC A11 Wireless Charging Module



FEATURES Rohs

- Designed to meet WPC Qi Standard, power transmitter design A11 compliant
- Operating temperature -40° C to $+125^{\circ}$ C
- Assembled with ferrite plate which is built with WPC listed ferrite material, high Q for maximum power transmission

APPLICATIONS

- Wireless charger for general electronic device or aftermarket accessories
- Wireless charger for office, residential or public area application
- Wireless charger for power tools or any other devices that need contactless power
- Wireless charging embedded solution for automobile central console, arm rest...etc

ELECTRICAL SPECIFICATIONS

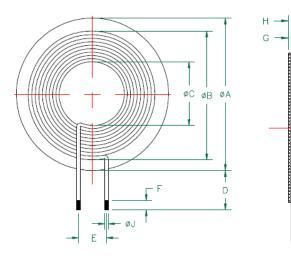
PART NUMBER	INDUCTANCE (μH ± 10%)			DCR Max	Q @ 100 KHz/1V	
	MIN	NOM	MAX	(mΩ)	(MIN)	
RWC5050AK060-500	5.85	6.50	7.15	50	70	

Inductance tested at 100KHz,1V 1. Operating temperature range: -40°C ~ +125°C (Including self-heating)

2. Storage temperature range (packaging conditions): -10°C ~ +40°C and RH 70%(MAX) З.

SHAPES AND DIMENSIONS

Unit:mm		
Α	В	С
50.00 <u>±</u> 0.50	44.00±1.50	20.50 <u>+</u> 0.50
D	E	F
17.00 Min.	10.00 Ref.	5.00 <u>+</u> 2.00
G	H	J
1.00 <u>+</u> 0.10	3.00 Max.	1.20 Ref.



PART NUMBER SYSTEM EXAMPLE

<u>RWC</u>	<u>5050</u>	<u>AK</u>	<u>060</u> -	<u>500</u>	1
Coil Type	Part Size Code	Height Code	Inductance Code	Catalog or Custom Information	

USA: +1.423.308.1690 Europe: +42.0.4885.7511.1 Asia: +86.757.2563.8860

MCP-DS-WPC A11 REV1.0 1213


Any information furnished by Laird Technologies, Inc. and its agents is believed to be accurate and reliable. All specifications are subject to change without notice. Responsibility for the use and application of Laird Technologies materials rests with the end user. Laird Technologies makes no warranties as to the fitness, merchantability, suitability or non- infringement of any Laird Technologies materials or products for any specific or general uses. Laird Technologies shall not be liable for incidental or consequential damages of any kind. All Laird Technologies products are sold pursuant to the Laird Technologies' Terms and Conditions of sale in effect from time to time, a copy of which will be furnished upon request. © Copyright 2013 Laird Technologies, Inc. All Rights Reserved. Laird, Laird Technologies, the Laird Technologies Logo, and other marks are trademarks or registered trademarks of Laird Technologies, the campany thereof. Other product or service names may be the property of third parties. Nothing herein provides a license under any Laird Technologies or any third party intellectual property rights. Version A01

www.lairdtech.com



Smart Technology. Delivered.

Wireless Charging Transmitter Coil Assembly for Wearables and Small Electronic Device



FEATURES VROHS

- Assembled with 3D-shaped ferrite shielding and Litz coil
- For low power application (up to 1.5A or 5W)
- Compatible with tightly coupled charging standard (e.g., WPC)
- Wide operating temperature -40 $^{\circ}$ C to +85 $^{\circ}$ C

APPLICATIONS

- Wireless power transmitter for wearables, electronic gadgets, smart car keys (FOB), small medical devices that requires contactless charging for convenience, hygiene or water proof
- General low power wireless charging applications requires contoured ferrite for better efficiency in limited space

ELECTRICAL SPECIFICATIONS

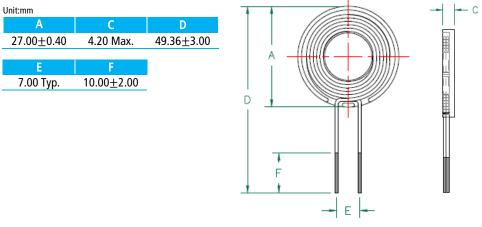
PART NUMBER		DCR Max		
	MIN	NOM	MAX	(mΩ)
RWC2727AH070-300	5.00	5.50	6.00	48.3

1. Inductance tested at 200KHz,1V

2. Operating temperature range: -40°C ~ +85°C (Including self-heating)

3. Storage temperature range (packaging conditions): -10°C ~ +40°C and RH 70%(MAX)

SHAPES AND DIMENSIONS



PART NUMBER SYSTEM EXAMPLE

RWC	<u>2727</u>	AH	<u>070</u> -	<u>300</u>	
Coil Type	Part Size Code	Height Code	Inductance Code	Catalog or Custom Information	


USA: +1.423.308.1690 Europe: +42.0.4885.7511.1 Asia: +86.757.2563.8860

MCP-DS-WPC TX COIL ASSEMBLY MODULE 102816

Any information furnished by Laird Technologies, Inc. and its agents is believed to be accurate and reliable. All specifications are subject to change without notice. Responsibility for the use and application of Laird Technologies materials rests with the end user. Laird Technologies makes no warranties as to the fitness, merchantability, suitability or non- infringement of any Laird Technologies materials or products for any specific or general uses. Laird Technologies shall not be liable for incidental or consequential damages of any kind. All Laird Technologies products are sold pursuant to the Laird Technologies. Terms and Conditions of sale in effect from time to time, a copy of which will be furnished upon request. © Copyright 2014 Laird Technologies, Inc. All Rights Reserved. Laird, Laird Technologies, Inc. and Rights Reserved. Laird, Laird Technologies, Inc. and Rights Reserved. Laird, Laird Technologies, Inc. and Milater Other product or service names may be the property of third parties. Nothing herein provides a license under any Laird Technologies or any third party intellectual property rights. Version A01



WPC A1 Wireless Charging Module



FEATURES Rohs

- Designed to meet WPC Qi Standard, power transmitter design A1 compliant
- Operating temperature -40°C to +125°C
- Assembled with ferrite plate which is built with WPC listed ferrite material, high Q for maximum power transmission

APPLICATIONS

- Wireless charger for general electronic device or aftermarket accessories
- Wireless charger for office, residential or public area application
- Wireless charger for power tools or any other devices that need contactless power
- Wireless charging embedded solution for automobile central console, arm rest...etc

			DCR Max	Q @ 100 KHz/1V	SATURATION CURRENT (A)	RMS CURRENT
MIN	NOM	MAX	(mΩ)	(MIN)	MAX	(A) MAX
21.6	24.0	26.4	75	90	10.0	5.5
21.6	24.0	26.4	75	90	10.0	5.5
	MIN 21.6	(µH ± 10) MIN NOM 21.6 24.0	21.6 24.0 26.4	(μH ± 10%) Max MIN NOM MAX (mΩ) 21.6 24.0 26.4 75	(μH ± 10%) DCk Q G MIN NOM MAX 100 KHz/1V 21.6 24.0 26.4 75 90	$\begin{tabular}{ c c c c c c c c c c c c c c c c c c c$

ELECTRICAL SPECIFICATIONS

Inductance tested at 100KHz,1V
Operating temperature range: -40°C ~ +125°C (Including self-heating)

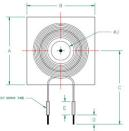
 Unless otherwise specified, the standard atmospheric conditions for measurement/test as: A. Ambient temperature: 20°C±15°C

B. Relative humidity: 65%±20%

- 5. Definition of saturation current (ISAT): DC current at which the inductance drops <= 10% from its value without current.
- 6. Definition of temperature rise current (IRMS): DC current that causes the temperature rise (△T<=40% ℃) from 20℃ ambient.

SHAPES AND DIMENSIONS

UIIILIIIII			
PART NUMBER	А	В	С
RWC5353EJ240-500 RWC5353EJ240-501	53.00±0.50	53.00 <u>+</u> 0.50	57.5 Typ.
PART NUMBER	D	E	F
RWC5353EJ240-500 RWC5353EJ240-501	10.00±2.00	10.0 Тур.	6.7 Max
PART NUMBER	G	Н	
RWC5353EJ240-500 RWC5353EJ240-501	43.00 <u>+</u> 1.00	20.50±1.00	2.50±0.40
PART NUMBER	J	К	
RWC5353EJ240-500 RWC5353EJ240-501	15.00 <u>+</u> 0.50	2.50 <u>+</u> 0.50	
	PART NUMBER RWC5353EJ240-500 RWC5353EJ240-501 PART NUMBER RWC5353EJ240-500 RWC5353EJ240-501 PART NUMBER RWC5353EJ240-500 RWC5353EJ240-501 PART NUMBER RWC5353EJ240-501 RWC5353EJ240-501 RWC5353EJ240-501 RWC5353EJ240-501 RWC5353EJ240-501	PART NUMBER A RWC5353EJ240-500 3.00 ± 0.50 RWC5353EJ240-501 3.00 ± 0.50 PART NUMBER D RWC5353EJ240-500 10.00 ± 2.00 RWC5353EJ240-501 10.00 ± 2.00 RWC5353EJ240-501 43.00 ± 1.00 PART NUMBER G RWC5353EJ240-500 43.00 ± 1.00 RWC5353EJ240-500 15.00 ± 0.50	PART NUMBER A B RWC5353EJ240-500 53.00±0.50 53.00±0.50 RWC5353EJ240-500 53.00±0.50 60.00±0.50 PART NUMBER D E RWC5353EJ240-500 10.00±2.00 10.0 Typ. RWC5353EJ240-500 10.00±0.00±0.00 10.00±0.00±0.00 RWC5353EJ240-500 43.00±1.00 20.50±1.00 RWC5353EJ240-500 RWC5353EJ240-500 2.50±0.50





PART NUMBER SYSTEM EXAMPLE

RWC	<u>5353</u>	EJ	<u>240</u> -	<u>500</u>
Coil Type	Part Size Code	Height Code	Inductance Code	Catalog or Custom Information

USA: +1.423.308.1690 Europe: +42.0.4885.7511.1 Asia: +86.757.2563.8860

MCP-DS-WPC A1 REV1.1 0414

Any information furnished by Laird Technologies, Inc. and its agents is believed to be accurate and reliable. All specifications are subject to change without notice. Responsibility for the use and application of Laird Technologies materials rests with the end user. Laird Technologies materials or warrantizes as to the fitness, mechanatolity, subality or non- infringement of any Laird Technologies materials or products for any specific or general uses. Laird Technologies from the liable for indential or or specific and technologies shared and the liable for indential or any specific or general uses. Laird Technologies shared and the liable for indential or consequential damages of any stind. All Laird Technologies shared and the liable for indential or or operators for an affiliate company thereof. Other products are sold pursuant to the Laird Technologies, the Laird Technologies shared are tademarks or registered trademarks of Laird Technologies, the Laird Technologies (and the materials are tademarks or registered trademarks of Laird Technologies, the Laird Technologies (and the material are tademarks or registered trademarks of Laird Technologies, the Laird Technologies (and the material are tademarks or registered trademarks of Laird Technologies, inc. an affiliate company thereof. Other product or service names may be the property of third parties. Nothing herein provides a license under any Laird Technologies or any third parties intellectual property rights. Version A01

Storage temperature range (packaging conditions): -10°C ~ +40°C and RH 70%(MAX)

